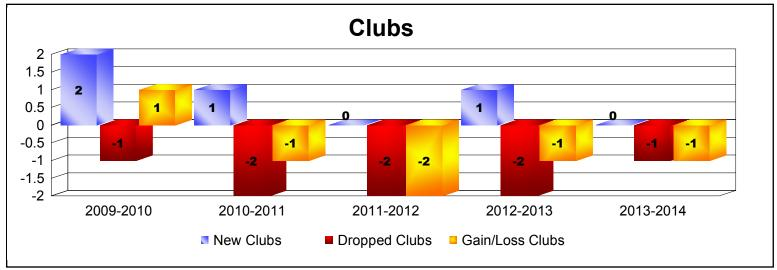
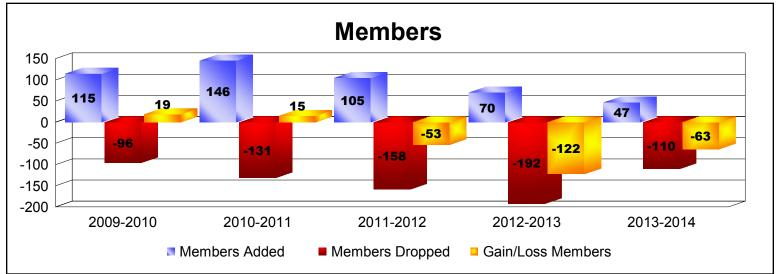
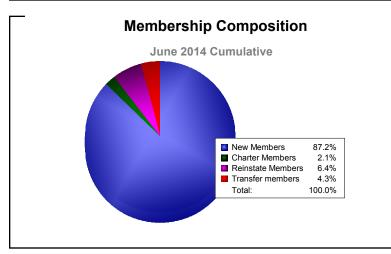
District 14 W

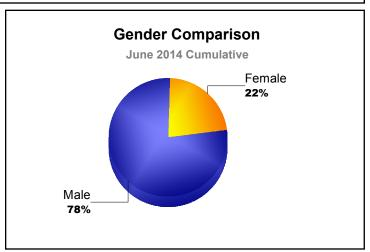
As of June 2014 Cumulative

Year	New Clubs	Dropped Clubs	Gain/ Loss Clubs	New Members	Charter Members	Reinstate Members	Transfer Members	Total Member Added	Total Members Dropped	Gain/ Loss Members
2009-2010	2	-1	1	66	46	1	2	115	-96	19
2010-2011	1	-2	-1	55	86	2	3	146	-131	15
2011-2012	0	-2	-2	98	2	5	0	105	-158	-53
2012-2013	1	-2	-1	42	22	5	1	70	-192	-122
2013-2014	0	-1	-1	41	1	3	2	47	-110	-63
Average	1	-2	-1	60	31	3	2	97	-137	-41









MBR0065 Page 1 of 1 9/2/2014 12:32:08PM